The AES Corporation

Fact Sheet

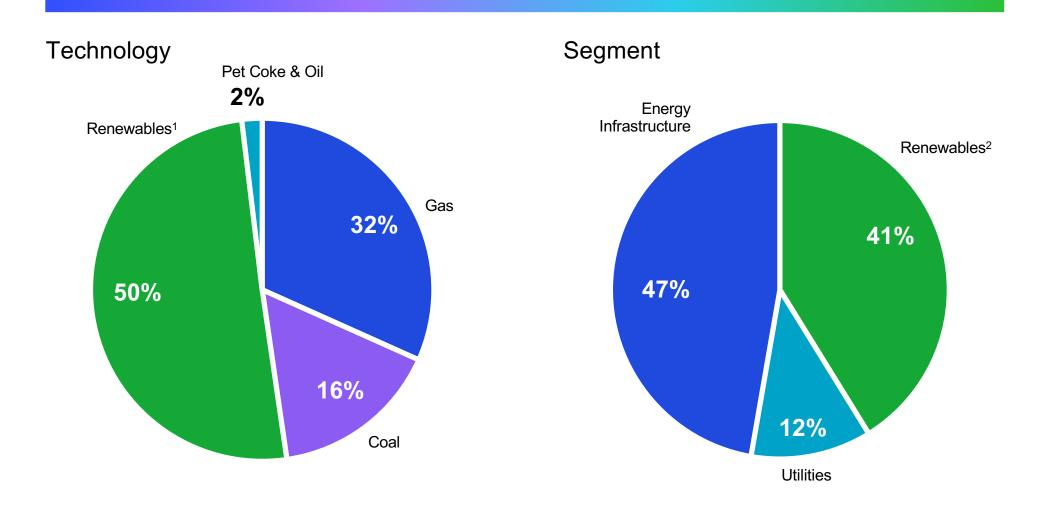




As of February 27, 2025



AES Total: 32,106 Gross MW in Operation

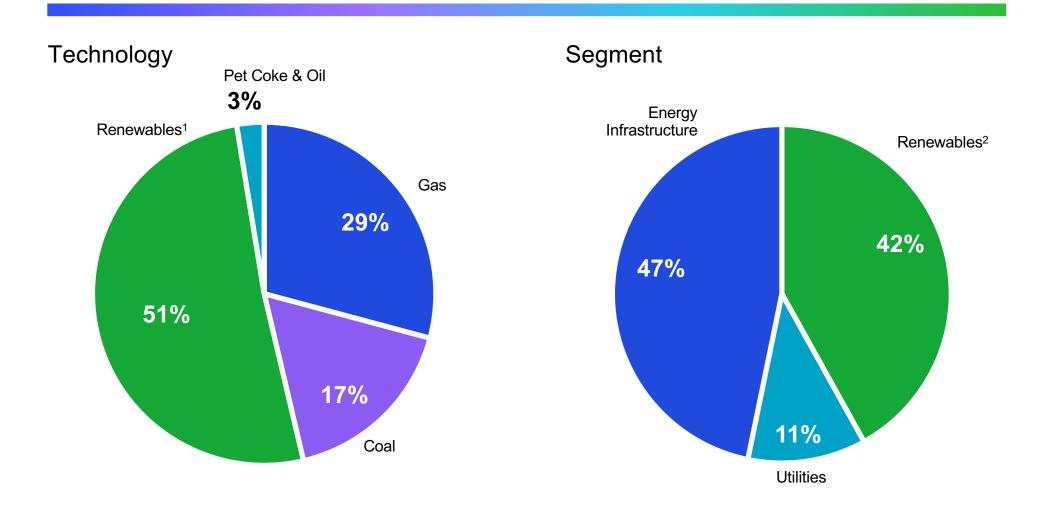


^{1.} Includes solar, hydro, wind, energy storage and landfill gas.



^{2.} Excludes renewables projects in Chile, currently reported as part of the Energy Infrastructure segment, but expected to move to the Renewables SBU in 2025.

AES Total: 22,856 Proportional MW in Operation

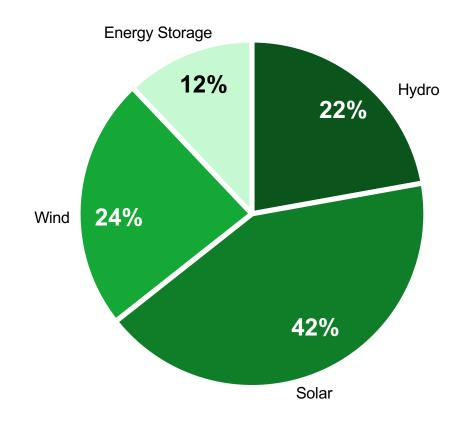


^{1.} Includes solar, hydro, wind, energy storage and landfill gas.



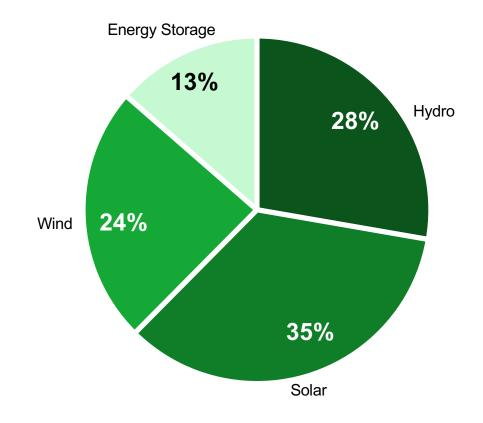
^{2.} Excludes renewables projects in Chile, currently reported as part of the Energy Infrastructure segment, but expected to move to the Renewables SBU in 2025.

Renewables Total¹: 13,226 Gross MW in Operation





Renewables Total¹: 9,585 Proportional MW in Operation





Business	Location	Fuel	Gross MW	AES Equity Interest	Date of Acquisition or Commencement of Commercial Operations	Contract Expiration Date	Customer(s)
Alicura	Argentina	Hydro	1,050	100%	2000		
Chivor	Colombia	Hydro	1,000	99%	2000	2025-2039	Various
OnCo A1	US-Various	Solar	967	26%	2017-2019	2028-2046	Various
OpCo A ¹	05-various	Wind	140	20%	2017	2036-2046	Various
New York Wind (OpCo D) ²	US-NY	Wind	612	75%	2021		NYISO
AEC Demonstration Lightings	LIC Variana	Solar	470	100%	2045 2024	2020 2044	Utility, Municipality,
AES Renewable Holdings ²	US-Various	Energy Storage	77	— 100%	2015-2024	2029-2044	Education, Non-Profit
Rexford	LIC CA	Solar	300	100%	2024	2039	Clean Power Alliance of
Rexiord	US-CA	Energy Storage	240	100%	2024	2039	Southern California
Spotsylvania Solar Energy Center (OpCo B) ²	US-VA	Solar	485	26%	2020-2021	2035	Apple, Akami, Etsy, Microsoft
Chevelon Butte (OpCo D) ²	US-AZ	Wind	454	75%	2023-2024	2043-2044	APS
McFarland B	US-AZ	Solar	300	750/	2022 2024	2043	A
MCFariand B	US-AZ	Energy Storage	150	 75%	2023-2024	2043	Amazon
Mesa La Paz ¹	Mexico	Wind	306	50%	2019	2045	Fuentes de Energía Peñoles
MaCaulau d A	110.47	Solar	200	750/	2022	2020	BP
McFarland A	US-AZ	Energy Storage	100	 75%	2023	2038	BP
OpCo B ¹	US-Various	Solar	260	26%	2019	2039-2044	Various
Bayano	Panama	Hydro	260	49%	1999	2030	ENSA, Edemet, Edechi, Other
Buffalo Gap II ²	US-TX	Wind	233	100%	2007		
DaldaMara	110.04	Solar	150	750/	0000	00.40	A
Baldy Mesa	US-CA	Energy Storage	75	- 75%	2023	2043	Amazon

^{1.} Unconsolidated entity, accounted for as an equity affiliate.



^{2.} AES owns these assets together with third-party tax equity investors with variable ownership interests. The tax equity investors receive a portion of the economic attributes of the facilities, including tax attributes, that vary over the life of the projects. The proceeds from the issuance of tax equity are recorded as Noncontrolling interest or Redeemable stock of subsidiaries in the Company's Consolidated Balance Sheets, depending on the partnership rights of the specific project.

Business	Location	Fuel	Gross MW	AES Equity Interest	Date of Acquisition or Commencement of Commercial Operations	Contract Expiration Date	Customer(s)
Changuinola	Panama	Hydro	223	90%	2011	2030	AES Panama
Great Cove 1&2	US-PA	Solar	220	75%	2023	2043	University of Pennsylvania
Pagaway 1	US-CA	Solar	125	50%	2023	2043	Microsoft
Raceway 1	05-CA	Energy Storage	80	50%	2023	2043	MICIOSOIL
Prevailing Winds (OpCo B) ¹	US-SD	Wind	200	26%	2020	2050	Basin Electric Power Cooperative
Oak Ridge	US-LA	Solar	200	75%	2023	2043	Amazon
Delta	US-MS	Wind	185	75%	2023-2024	2043-2044	Amazon
Skipjack (OpCo D)²	US-VA	Solar	175	75%	2022	2036	Constellation Energy Generation
Buffalo Gap III ²	US-TX	Wind	170	100%	2008		
St. Nikola	Bulgaria	Wind	156	89%	2010	2025	Electricity Security Fund
Cavalier	US-VA	Solar	156	75%	2023-2024	2043	Dominion Energy
Lancaster Area Battery (LAB) ²	US-CA	Energy Storage	127	75%	2022	2037	PG&E
Calhoun	US-MI	Solar	125	75%	2024	2039	Microsoft, MPPA
Buffalo Gap l ²	US-TX	Wind	121	100%	2006		
Chiriqui – Esti	Panama	Hydro	120	49%	2003	2030	ENSA, Edemet, Edechi, Other
IZ the level	110.11	Solar	60	4000/	0000 0004	0040	LIFOO
Kuihelani	US-HI	Energy Storage	60	 100%	2023-2024	2048	HECO
Cabra Corral	Argentina	Hydro	102	100%	1995		Various
Southland Energy – Alamitos Energy Center	US-CA	Energy Storage	100	50%	2021	2041	Southern California Edison



^{1.} Unconsolidated entity, accounted for as an equity affiliate.

^{2.} AES owns these assets together with third-party tax equity investors with variable ownership interests. The tax equity investors receive a portion of the economic attributes of the facilities, including tax attributes, that vary over the life of the projects. The proceeds from the issuance of tax equity are recorded as Noncontrolling interest or Redeemable stock of subsidiaries in the Company's Consolidated Balance Sheets, depending on the partnership rights of the specific project.

Business	Location	Fuel	Gross MW	AES Equity Interest	Date of Acquisition or Commencement of Commercial Operations	Contract Expiration Date	Customer(s)
East Line Solar (OpCo B) ¹	US-AZ	Solar	100	26%	2020	2045	Salt River Project Agricultural Improvement & Power District
Central Line (OpCo B) ¹	US-AZ	Solar	100	26%	2022	2039	Salt River Project Agricultural Improvement & Power District
West Line (OpCo B) ¹	US-AZ	Solar	100	26%	2022	2047	Salt River Project Agricultural Improvement & Power District
Luna (OpCo D) ²	US-CA	Energy Storage	100	75%	2022	2037	Clean Power Alliance of Southern California
Vientos Bonaerenses	Argentina	Wind	100	100%	2020	2025-2040	Various
Vientos Neuquinos	Argentina	Wind	100	100%	2020	2025-2040	Various
Mirasol	Dominican Republic	Solar	100	65%	2024	2039	Ede Este
Laurel Mountain Repowering (OpCo D)	US-WV	Wind	99	75%	2022	2037	AES CE Solutions LLC
Estrella	US-CA -	Solar	56 28	50%	2023	2038	Clean Power Alliance of Southern California
Once Para Onlar AO	110.1/4	Energy Storage		750/	0004	0044	
Cavalier Solar A2	US-VA	Solar	84	75%	2024	2044	Microsoft
Alamitos 2	US-CA	Energy Storage	82	100%	2024	2044	Southern California Edison
Platteview	US-NE	Solar	81	75%	2023	2043	Omaha Public Power District
Clover Creek (OpCo C) ¹	US-UT	Solar	80	50%	2021	2046	UMPA
Westwing 1	US-AZ	Energy Storage	80	100%	2023-2024	2043-2044	APS
0-0- D	LIC Variana	Solar	68	750/	2022 2024	2042 2044	Mariana
OpCo D	US-Various -	Energy Storage	12		2022-2024	2042-2044	Various

^{1.} Unconsolidated entity, accounted for as an equity affiliate.



^{2.} AES owns these assets together with third-party tax equity investors with variable ownership interests. The tax equity investors receive a portion of the economic attributes of the facilities, including tax attributes, that vary over the life of the projects. The proceeds from the issuance of tax equity are recorded as Noncontrolling interest or Redeemable stock of subsidiaries in the Company's Consolidated Balance Sheets, depending on the partnership rights of the specific project.

Business	Location	Fuel	Gross MW	AES Equity Interest	Date of Acquisition or Commencement of Commercial Operations	Contract Expiration Date	Customer(s)
Silver Peak	US-CA -	Solar	50	75%	2024	2044	Amazon
Silver Feak	U3-CA	Energy Storage	25	1376	2024	2044	Amazon
OpCo C ¹	US-Various	Solar	73	50%	2021-2022	2041-2042	Various
Mountain View Repowering (OpCo D) ²	US-CA	Wind	67	75%	2022	2042	Central Coast Community Energy, Silicon Valley Clean Energy Authority
Madison	US-VA	Solar	63	75%	2024	2039	Northrop Grumman
Westwing 2A	US-AZ	Energy Storage	62	75%	2024	2044	APS
San Fernando	Colombia	Solar	61	99%	2021	2036	Ecopetrol
Big Island Waikoloa (OpCo E) ²	US-HI	Solar	30	100%	2022-2023	2047	HECO
big island walkoloa (Opco L)-		Energy Storage	30	100 /6	2022-2023	2047	TILCO
Westwing 2B	US-AZ	Energy Storage	59	75%	2024	2044	APS
Penonomé I	Panama	Wind	55	49%	2020	2030	ENSA, Edemet, Edechi
Chiriqui – Los Valles	Panama	Hydro	54	49%	1999	2030	ENSA, Edemet, Edechi, Other
Bayasol	Dominican Republic	Solar	50	65%	2021	2036	Ede Sur
Agua Clara	Dominican Republic	Wind	50	65%	2022	2039	Ede Norte
Santanasol	Dominican Republic	Solar	50	65%	2022	2038	Ede Sur
Mountain View IV (OpCo E)	US-CA	Wind	49	100%	2012	2032	Southern California Edison
Chiriqui – La Estrella	Panama	Hydro	48	49%	1999	2030	ENSA, Edemet, Edechi, Other
AM Solar	Jordan	Solar	48	36%	2019	2039	National Electric Power Company
Ullum	Argentina	Hydro	45	100%	1996		Various

^{1.} Unconsolidated entity, accounted for as an equity affiliate.



^{2.} AES owns these assets together with third-party tax equity investors with variable ownership interests. The tax equity investors receive a portion of the economic attributes of the facilities, including tax attributes, that vary over the life of the projects. The proceeds from the issuance of tax equity are recorded as Noncontrolling interest or Redeemable stock of subsidiaries in the Company's Consolidated Balance Sheets, depending on the partnership rights of the specific project.

Business	Location	Fuel	Gross MW	AES Equity Interest	Date of Acquisition or Commencement of Commercial Operations	Contract Expiration Date	Customer(s)
Lāwa'i¹	US-HI -	Solar	20	- 100%	2018	2043	Kaua'i Island Utility
Lawa I	05-111	Energy Storage	20	100 /0	2010	2043	Cooperative
Kekaha¹	US-HI -	Solar	14	- 100%	2019	2045	Kaua'i Island Utility
Nekalia ·	03-111	Energy Storage	14	100 /6	2019	2043	Cooperative
Brisas	Colombia	Solar	27	99%	2022	2037	Ecopetrol
West Oahu Solar	US-HI -	Solar	13	- 100%	2023	2048	HECO
West Garia Solai	00-111	Energy Storage	13	100 /0	2023	2040	TILOO
Na Pua Makani (OpCo E)	US-HI	Wind	24	100%	2020	2040	HECO
llumina	US-PR	Solar	24	100%	2012	2037	LUMA Energy
Castilla	Colombia	Solar	21	99%	2019	2034	Ecopetrol
Tunjita	Colombia	Hydro	20	99%	2016	2025-2039	Various
Laurel Mountain ES	US-WV	Energy Storage	16	100%	2011		
Community Energy	US-Various	Solar	14	75%	2022	2030-2039	Various
Estí Solar II	Panama	Solar	12	49%	2024	2044	Minera Panama
Southland Energy – AES Gilbert (Salt River) ²	US-AZ	Energy Storage	10	50%	2019	2039	Salt River Project Agricultural Improvement & Power District
El Tunal	Argentina	Hydro	10	100%	1995		Various
Andres ES	Dominican Republic	Energy Storage	10	65%	2017		
Los Mina DPP ES	Dominican Republic	Energy Storage	10	65%	2017		
Pesé Solar	Panama	Solar	10	49%	2021	2030	ENSA, Edemet, Edechi, Other
Mayorca Solar	Panama	Solar	10	49%	2021	2030	ENSA, Edemet, Edechi, Other

^{1.} AES owns these assets together with third-party tax equity investors with variable ownership interests. The tax equity investors receive a portion of the economic attributes of the facilities, including tax attributes, that vary over the life of the projects. The proceeds from the issuance of tax equity are recorded as Noncontrolling interest or Redeemable stock of subsidiaries in the Company's Consolidated Balance Sheets, depending on the partnership rights of the specific project.

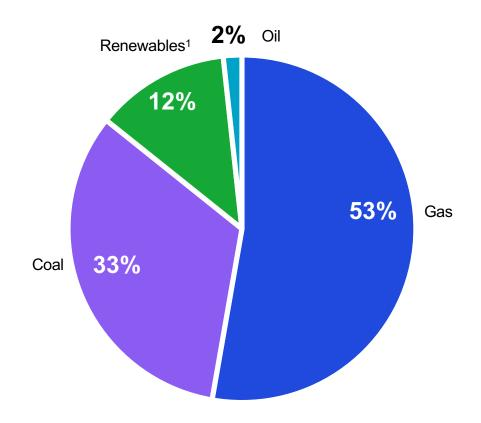


^{2.} Facility experienced a fire event in April 2022 which rendered the asset currently inoperable. The full extent of the damage and impact of the event is currently being evaluated.

Business	Location	Fuel	Gross MW	AES Equity Interest	Date of Acquisition or Commencement of Commercial Operations	Contract Expiration Date	Customer(s)
Cedro	Panama	Solar	10	49%	2021	2030	ENSA, Edemet, Edechi, Other
Caoba	Panama	Solar	10	49%	2021	2030	ENSA, Edemet, Edechi, Other
Netherlands ES	Netherlands	Energy Storage	10	100%	2015		
Los Santos	Panama	Solar	8	49%	2024	2044	Minera Panama
Warrior Run ES	US-MD	Energy Storage	5	100%	2016		
5B Colón	Panama	Solar	1	100%	2021	2051	Costa Norte LNG Terminal
Generation – Renewables Total			13,226				

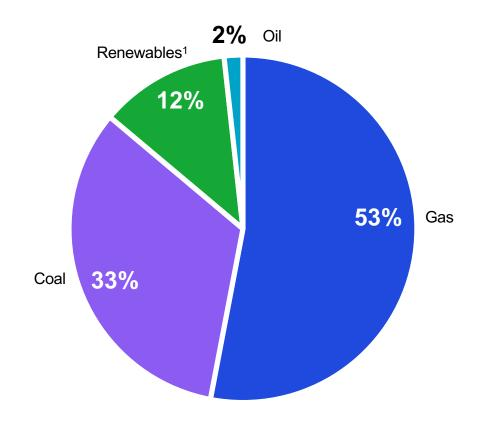


Utilities Total: 3,704 Gross MW in Operation





Utilities Total: 2,581 Proportional MW in Operation





Utilities

Business	Location	Fuel	Gross MW	AES Equity Interest	Date of Acquisition or Commencement of Commercial Operations	Contract Expiration Date	Customer(s)
Bosforo ¹	El Salvador	Solar	100	50%	2018-2019	2043-2044	CAESS, EEO, CLESA, DEUSEM
Metapan	El Salvador	Solar	15	100%	2023	2043-2048	CLESA, Cemento Holcim de El Salvador
Cuscatlan Solar1	El Salvador	Solar	10	50%	2021	2046	CLESA
AES Nejapa	El Salvador	Landfill Gas	6	100%	2011	2035	CAESS
Moangura del Celfe	El Salvador	Solar	1	- 100%	2023	2048	EEO
Meangura del Golfo	EI Salvauoi	Energy Storage	4	100%	2023	ZU40	EEU
Opico	El Salvador	Solar	4	100%	2020	2040	CLESA
Moncagua	El Salvador	Solar	3	100%	2015	2035	EEO
Generation – Utilities Total			143				

Business	Location	Туре	Gross MW	AES Equity Interest (Percent, Rounded)	Approximate Number of Customers Served as of 12/31/24	Approximate GWh Sold in 2024	Date of Acquisition
CAESS	El Salvador	Distribution	N/A	75%	668,000	2,334	2000
CLESA	El Salvador	Distribution	N/A	80%	487,000	1,297	1998
DEUSEM	El Salvador	Distribution	N/A	74%	97,000	189	2000
EEO	El Salvador	Distribution	N/A	89%	364,000	835	2000
AES Ohio ²	US-OH	Transmission & Distribution	-	100%	537,000	14,311	2011
AES Indiana ³	US-IN	Integrated	3,561	70%	531,000	13,722	2001
Utilities Total			3,561		2,684,000	32,688	

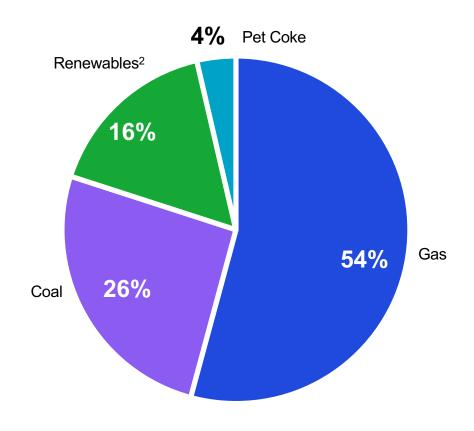
^{1.} Unconsolidated entity, accounted for as an equity affiliate.

^{2.} AES Ohio's GWh sold in 2024 represent total transmission sales. AES Ohio's wholesale sales and AES Ohio's Standard Service Offer (SSO) utility sales, which are sales to utility customers who use AES Ohio to source their electricity through a competitive bid process, were 2,440 GWh in 2024. AES Ohio owns a 4.9% equity ownership in OVEC, an electric generating company. OVEC has two plants in Cheshire, Ohio and Madison, Indiana with a combined generation capacity of approximately 2,109 MW. AES Ohio's share of this generation is approximately 103 MW. In September 2024, DPL entered into an agreement with a wholly-owned subsidiary of Caisse de depot et placement du Québec (CDPQ) to sell an approximate 30% indirect equity interest in AES Ohio to CDPQ through a series of transactions with closing expected in the first half of 2025.

aes

^{3.} CDPQ owns direct and indirect interests in IPALCO (AES Indiana's parent) which total approximately 30%. AES owns 85% of AES US Investments and AES US Investments owns 82.35% of IPALCO. AES Indiana plants: Georgetown, Harding Street, Petersburg, Eagle Valley, Hoosier Wind and Hardy Hills Solar. 20 MW of AES Indiana total is considered a transmission asset.

Energy Infrastructure Total¹: 15,176 Gross MW in Operation

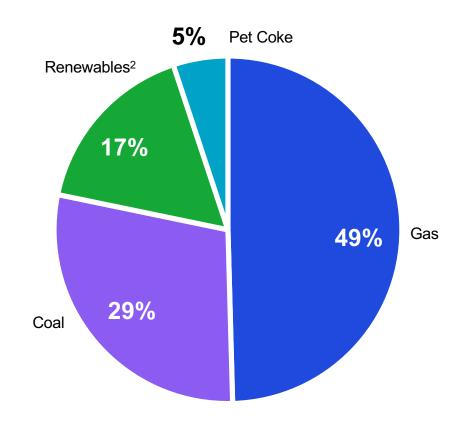


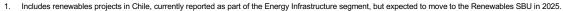


^{2.} Includes solar, hydro, energy storage and wind.



Energy Infrastructure Total¹: 10,690 Proportional MW in Operation





^{2.} Includes hydro, solar, energy storage and wind.



Energy Infrastructure

Business	Location	Fuel	Gross MW	AES Equity Interest	Date of Acquisition or Commencement of Commercial Operations	Contract Expiration Date	Customer(s)
Mong Duong 21	Vietnam	Coal	1,242	51%	2015	2040	EVN
Southland – Alamitos	US-CA	Gas	1,200	100%	1998	2026	California Department of Water Resources
Paraná-GT	Argentina	Gas/Diesel	870	100%	2001		
Southland Energy – Huntington Beach	US-CA	Gas	694	50%	2020	2040	Southern California Edison
Southland Energy – Alamitos	US-CA	Gas	693	50%	2020	2040	Southern California Edison
San Nicolás	Argentina	Coal/Gas/Oil/ Energy Storage	691	100%	1993		
Maritza	Bulgaria	Coal	690	100%	2011	2026	National Electric Company (NEK)
Gatun ^{2,3}	Panama	Gas	670	24%	2024	2049	ENSA, Edemet, Edechi
TermoAndes ⁴	Argentina	Gas/Diesel	643	99%	2000	2025	Various
Guillermo Brown⁵	Argentina	Gas/Diesel	576	0%	2016		
Angamos	Chile	Coal	558	99%	2011		Various
Cochrane	Chile	Coal	550	57%	2016	2030-2037	SQM, Sierra Gorda, Quebrada Blanca
Alto Maipo	Chile	Hydro	531	99%	2021	2040	Minera los Pelambres
AES Puerto Rico	US-PR	Coal	524	100%	2002	2027	LUMA Energy
Mérida III	Mexico	Gas/Diesel	505	75%	2000	2025	Comision Federal de Eletricidad
Amman East ⁶	Jordan	Gas	472	10%	2009	2033	National Electric Power Company
Colón ²	Panama	Gas	381	65%	2018	2028	ENSA, Edemet, Edechi
DPP (Los Mina)	Dominican Republic	Gas	358	65%	1996	2025	Ede Este, Ede Norte, Ede Sur, Non-Regulated Users
							ENSA, Edemet, Ede Ede Este, Ede Norte

^{1.} In November 2023, agreed to sell this business to Sev.en Global Investments Pty Ltd. Following approvals by the Government of Vietnam and the Ministry of Industry and Trade.



^{2.} Plant also includes an adjacent regasification facility, as well as an 80 TBTU LNG storage tank, or an operating capacity of 180,000 m³.

^{3.} Grid operator has recognized 428 MW, with remaining capacity of steam turbine in final commissioning.

^{4.} TermoAndes is located in Argentina, but is connected to both the SING in Chile and the SADI in Argentina.

^{5.} AES operates this facility through management or O&M agreements and owns no equity interest in this business.

^{6.} Unconsolidated entity, accounted for as an equity affiliate.

Energy Infrastructure

Business	Location	Fuel	Gross MW	AES Equity Interest	Date of Acquisition or Commencement of Commercial Operations	Contract Expiration Date	Customer(s)
Andes Solar 4	Chile -	Solar	211	- 51%	2023-2024	2026-2042	Google, Various
Alides Colai 4	Crille	Energy Storage	130	3170	2023-2024	2020-2042	Oogie, various
Andes 2b	Chile -	Solar	207		2023-2024		Various
Alides 20	Offile	Energy Storage	129	3170	2020-2024		Various
Andres ¹	Dominican Republic	Gas/Diesel	319	65%	2003	2025	Ede Este, Ede Norte, Ede Sur, Non-Regulated Users
Termoelectrica del Golfo (TEG)	Mexico	Pet Coke	275	99%	2007	2027	CEMEX
Termoelectrica del Peñoles (TEP)	Mexico	Pet Coke	275	99%	2007	2027	Peñoles
IPP4 ²	Jordan	Gas	250	10%	2014	2039	National Electric Power Company
Cordillera Hydro Complex ³	Chile	Hydro	240	99%	2000	2042	Various
Southland – Huntington Beach	US-CA	Gas	236	100%	1998	2026	California Department of Water Resources
Andes Solar 2a	Chile -	Solar	81	- 51%	2021/2024	2038	Google, Various
Ariues Solai Za	Grille	Energy Storage	80		2021/2024	2036	Google, various
Atacama Solar	Chile	Solar	150	99%	2024	2035	Collahuasi
Bolero	Chile	Solar	146	51%	2023	2030	Various
Los Olmos	Chile	Wind	110	51%	2022	2032	Google, Various
Los Cururos	Chile	Wind	109	51%	2019		Various
San Matias	Chile	Wind	78	51%	2023-2024	2038	Microsoft
Mesamávida	Chile	Wind	68	51%	2022-2023	2038	Google, Various
Campo Lindo	Chile	Wind	66	51%	2023		Various
Virtual Reservoir 2	Chile	Energy Storage	50	99%	2023		
Sarmiento	Argentina	Gas/Diesel	33	100%	1996		

^{1.} Plant also includes an adjacent regasification facility, as well as two LNG storage tanks: Andres with 70 TBTU, or an operating capacity of 160,000 m³ and Enadom with 50 TBTU, or an operating capacity of 120,000 m³.



^{2.} Unconsolidated entity, accounted for as an equity affiliate.

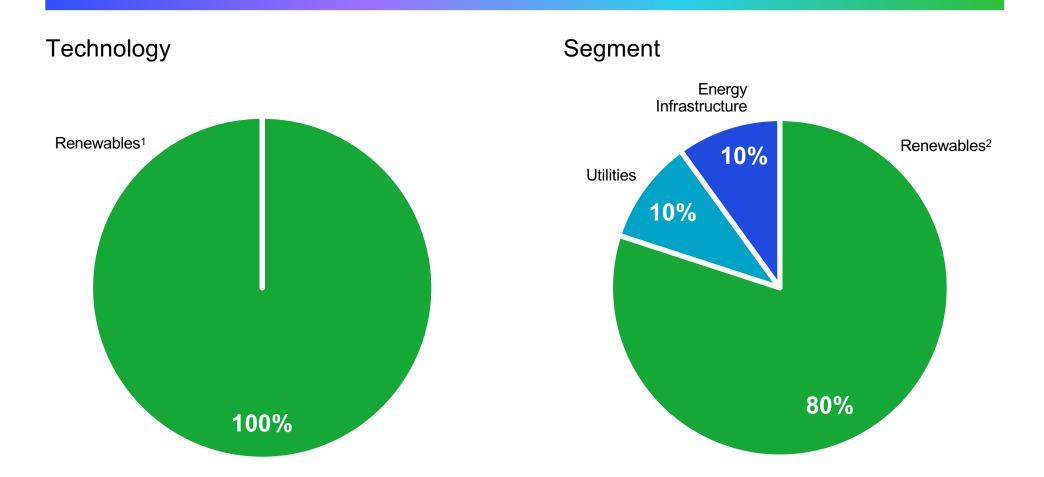
^{3.} Includes: Alfalfal, Queltehues and Volcan.

Energy Infrastructure

Business	Location	Fuel	Gross MW	AES Equity Interest	Date of Acquisition or Commencement of Commercial Operations	Contract Expiration Date	Customer(s)
Andes Solar 1	Chile	Solar	22	99%	2016	2036	Quebrada Blanca
Cochrane ES	Chile	Energy Storage	20	57%	2016		
Angamos ES	Chile	Energy Storage	20	99%	2011		
Andes	Chile	Energy Storage	12	99%	2009		
Alfalfal Virtual Reservoir	Chile	Energy Storage	10	99%	2020		
PFV Kaufmann	Chile	Solar	1	99%	2021	2040	Kaufmann
Generation – Energy Infrastructure Total			15,176				



4,942 Gross MW Under Construction

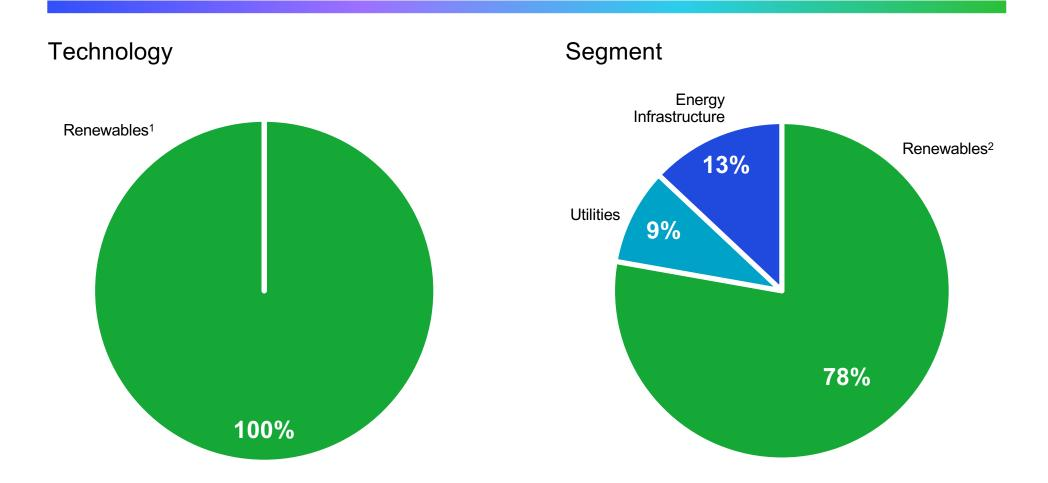




^{1.} Includes solar, energy storage and wind.

^{2.} Excludes renewables projects in Chile, currently reported as part of the Energy Infrastructure segment, but expected to move to the Renewables SBU in 2025.

3,764 Proportional MW Under Construction





^{1.} Includes solar, energy storage, and wind.

^{2.} Excludes renewables projects in Chile, currently reported as part of the Energy Infrastructure segment, but expected to move to the Renewables SBU in 2025.

4,942 Gross MW of Generation Under Construction

Business	Location	Fuel	Gross MW	AES Equity Interest	Expected Commercial Operations Date
Corotú Solar (AES Panama)	Panama	Solar	10	49%	1H 2025
Estí Solar II (AES Panama)	Panama	Solar	6	49%	1H 2025
Mamm Creek	US-CO	Solar	10		1H 2025
Wallill Greek	03-00	Energy Storage	10	7 3 76	111 2023
Keydet	US-VA	Solar	128	75%	1H 2025
AES Clean Energy Development	US-Various	Solar	34	 75%	1H-2H 2025
ALS Clean Lifetgy Development	03-various	Energy Storage	7	7 3 76	111-211 2023
Waiwa Phase 2	US-HI	Solar	30	— 75%	1H 2025
walwa i nase z	00-111	Energy Storage	30		111 2020
Peravia I&II (AES Dominicana)	Dominican Republic	Solar	140	65%	1H 2025
Morris Solar	US-MO	Solar	250	75%	1H 2025
McFarland C	US-CA	Energy Storage	185	75%	1H 2025
West Camp	US-AZ	Wind	500	75%	2H 2025-1H 2026
Bellefield	US-CA	Solar	1,000	— 75%	2H 2025-2H 2026
Delielield	US-CA	Energy Storage	1,000		ZH 2025-ZH 2020
Halifax	US-NC	Solar	80	75%	1H 2026
Jobos	US-PR	Solar	80	70%	1H 2026
30008	US-FR	Energy Storage	110		IH 2020
Salinas	US-PR	Solar	120	70%	1H 2026
Salinas	US-FR	Energy Storage	175		IH 2020
Baldy Mesa Energy Storage	US-CA	Energy Storage	50	75%	1H 2027
Generation – Renewables Total			3,955		
Pike County (AES Indiana)	US-IN	Energy Storage	200	70%	1H 2025
Data ash was Francis Contac (AFO Indiana)	US-IN	Solar	250	70%	2H 2025
Petersburg Energy Center (AES Indiana)	US-IN	Energy Storage	45		2H 2025
Generation – Utilities Total			495		
San Matias	Chile	Wind	4	51%	1H 2025
Andre Color 2	Chile	Solar	171	4009/	411.2026
Andes Solar 3	Chile	Energy Storage	171	100%	1H 2026
Bolero	Chile	Energy Storage	146	99%	1H 2026
Generation – Energy Infrastructure Total			493		
Total Under Construction			4,942		

